1911 HARTOG DRIVE • SAN JOSE, CA 95112







- Junction Business Park consists of two buildings, spanning a total of 119,101 square feet.
- Features exceptional industrial attributes such as generous loading space, a clear height of 16 feet, and ample parking for vehicles, this project truly stands out.
- Situated strategically in San Jose, California, a key logistics hub in Silicon Valley, this prime location is at the heart of one of the nation's strongest industrial markets.

Property Summary

AVAILABLE SF	SF
BUILDING SIZE	119,220 SF
MARKET	Oakland / East Bay

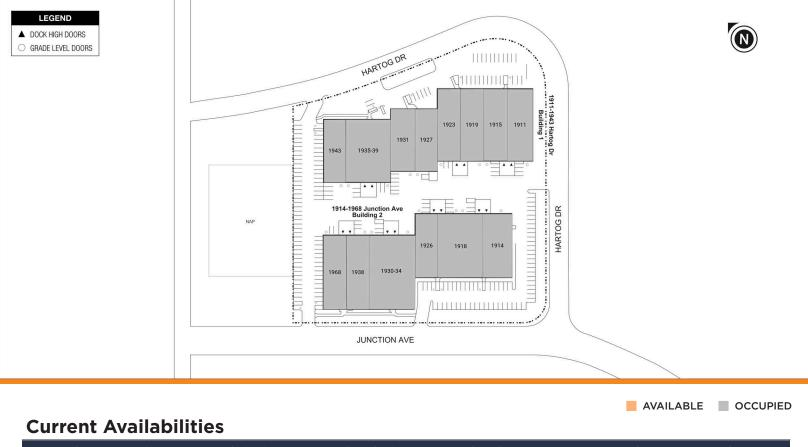
For more information, please contact:

COLBY MIKULICH

LEASING MANAGER P. 510.370.2864 E. CMIKULICH@BKMMGMT.COM

bkm

1911 HARTOG DRIVE • SAN JOSE, CA 95112



BUILDING	SUITE	TOTAL SIZE	OFFICE SIZE	OFFICE %	ТҮРЕ	CLEAR HT	GL	DL	

1911 HARTOG DRIVE • SAN JOSE, CA 95112

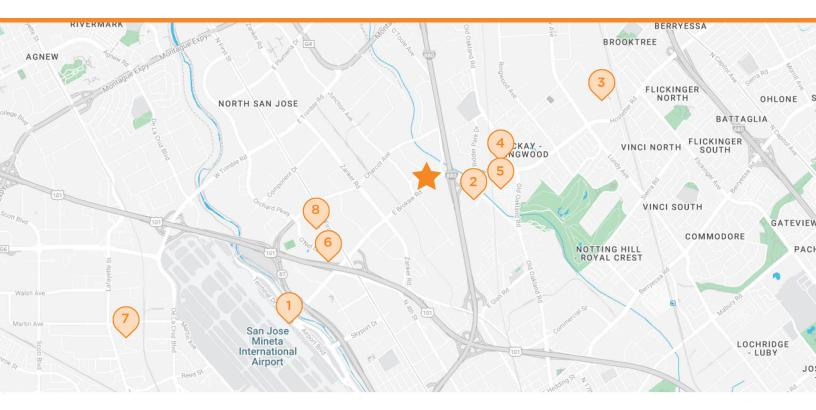






1911 HARTOG DRIVE • SAN JOSE, CA 95112

bkm





JUNCTION BUSINESS PARK 1911-1943 HARTOG DRIVE | SAN JOSE, CA 95131

SAN JOSE MINETA **INTERNATIONAL AIRPORT** 1701 Airport Blvd, San Jose, CA 95110



CITY SPORTS CLUB 1045 E Brokaw Rd. San Jose, CA 95131

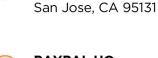


THE HOME DEPOT 2435 Lafayette St, San Jose, CA 95050









8

PAYPAL HQ 2211 N First St, San Jose, CA 95131

LOWE'S HOME

IMPROVEMENT

775 Ridder Park Dr,

San Jose, CA 95131

1028 E. Brokaw Rd.

SPROUTS FARMERS MARKET



COSTCO WHOLESALE 1709 Automation Pkwy, San Jose, CA 95131



HYATT PLACE SAN JOSE AIRPORT 82 Karina Ct,

San Jose, CA 95131